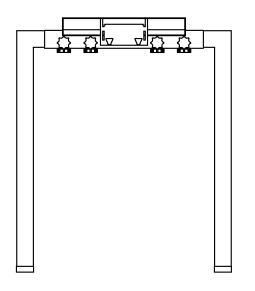
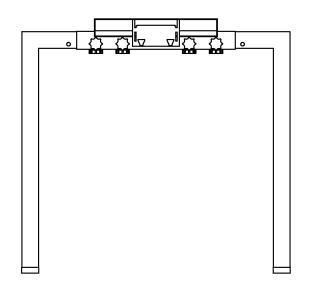
BENCH it. DESK



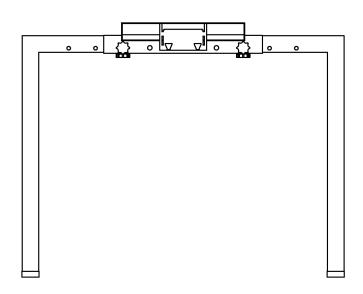
1. REFER TO WIDTH OF TOP ORDERED AND ADJUST LEGS AS SHOWN BELOW.







30" WORKSURFACE



36" WORKSURFACE

